

WOODEN PACKAGING

TR601 - MX TR601 - MXA





TR601 - MXA (MX)

We set the pace for producers of wooden packaging. Our cut-off machines meet the needs of the wooden packaging industry in every way.

Our complete range of precision machines meets the requirements not only of the small craftsman, but also of major producers of special packaging.

- Manual and pneumatic pendulum saws
- Semi-automatic pneumatic and hydraulic cut-off saws
- Cut-off lines with push-feed system for small and medium-sized production runs
- Cut-off lines with push-feed system for large production runs

WOODEN PACKAGING WE KNOW WHAT WE'RE DOING!!



TR601 MXA

CUT-OFF LINE WITH AUTOMATIC LOADING

- Push-feed system with a new profile featuring a highperformance linear guide and slides
- Increased precision rack
- BECKHOFF high-performance brushless motor with extra-heavy maximum weight of 750 Kg
- Increased processing speeds of 60 m/min. during production, 90 m/min. during measurement
- Higher safety levels with built-in SAFE module, TUV certification
- TR601 hydraulic cut-off saw with 12 HP (9.2 kW) motor
- Widia blade with diameter of 600 mm
- Great cutting capacity (from 200x300 to 40x650 mm)
- 6-second cutting cycle
- Load capacity of 4000 to 14000 mm
- Also available with milling unit (TR601/F)



Milling unit



SINGLE-BAR UNLOADER

We've supplemented our line of unloaders with the first, unique single-bar unloader designed to unload bundles of material. This unloader is also available with a built-in trap door for disposing of head and tail trimmed material.





BASE

Cutting line for those working with uniform-length materials, with workpieces loaded individually or in bundles.

3 optimisation options (Maximum length, Sequence and Board sequence)



OPTI

Function enabling the automatic measurement of the workpiece being cut. Optimum solution for those working with variable-length materials, with workpieces loaded individually or in bundles.

6 optimisation options (Maximum length, Sequence, Board sequence, Volume, Minimum waste and Priority)



OPTI PLUS

Mark detection function ensures complete process optimisation and elimination of knots and defects. Marking in fluorescent chalk. (should always be ordered in combination with the OPTI function)

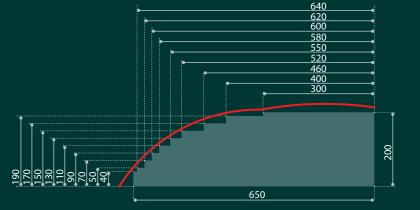
O STROUM

TR601/F - MXA TR601/F - MX

CUTTING DIAGRAMS

MILLING UNIT

STROMA



TR601/F - MXA (MX)

mm	Ø max 280
mm	40
mm	400
mm	100
mm	0 - 75
kW	4
mm	Ø 120
	mm mm mm kW

TECHNICAL FEATURES: MORE AND MORE **AMBITIOUS**

TR601 MX



CUT-OFF LINE WITH MANUAL LOADING

- Push-feed system with a new profile featuring a highperformance linear guide and slides
- Increased precision rack
- BECKHOFF high-performance brushless motor with extraheavy maximum weight of 750 Kg
- Increased processing speeds of 60 m/min. during production, 90 m/min. during measurement
- Higher safety levels with photocell barriers and built-in SAFE module, TUV certification
- TR601 hydraulic cut-off saw with 12 HP (9.2 kW) motor
- Widia blade with diameter of 600 mm
- Great cutting capacity (from 200x300 to 40x650 mm)
- 6-second cutting cycle
- Load capacity of 4000 to 14000 mm
- Also available with milling unit (TR601/F)



Beckhoff programming system with a 12" highres touch screen and a 3-D graphic interface with the Windows operating system.





2000 1300...500

BASE

Cutting line for those working with uniform-length materials, with workpieces loaded individually or in bundles.

3 optimisation options (Maximum length, Sequence and Board sequence)


OPTI

Function enabling the automatic measurement of the workpiece being cut. Optimum solution for those working with variable-length materials, with workpieces loaded individually or in bundles. **6 optimisation options** (Maximum length, Sequence, Board sequence, Volume, Minimum waste and Priority)

OPTI PLUS

Mark detection function ensures complete process optimisation and elimination of knots and defects. Marking in fluorescent chalk. (should always be ordered in combination with the OPTI function)

A **PRECIOUS AID** IN YOUR WORK.




TR450 - TR500



The smaller models of the TR601 MX have become an established standard in the wooden packaging sector with more than 1000 lines already installed.



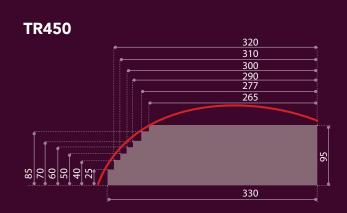
High-resolution 12" touch screen controller with graphics interface. USB port and Ethernet port as standard.

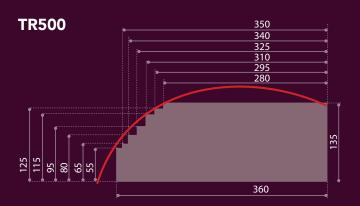


Detail of the push feed system with automatic sensor to measure the workpiece being cut (OPTI function)



CUTTING DIAGRAMS





CLASSIC MACHINES FOR PACKAGING

Our range of machines for the packaging sector includes classic manually-operated models. We have an extremely wide range of cut-off machines and a broad line of options.



TECHNICAL CHARACTERISTICS		PS45/F	PS50/F	PS600/P
Item code		ZM023	ZM024	ZM026
Three-phase motor	HP	5.5	7.5	10
Three-phase motor	kW	4	5.5	7.5
Motor revs	RPM	2800	2800	2800
Blade diameter	mm	450	500	600
Motor arbor	mm	30	30	30
Cutting assembly feed		Manual	Manual	Pneumatic
Pneumatic workpiece clamp	Q.ty			1
Blade rotation angles				+60° / 0° / -45°
Cross-cut capacity with blade at 0°	mm	510	510	460
Cross-cut capacity with blade at 45°	mm			325
Cutting height	mm	130	145	210
Net weight	Kg	390	400	600





TR350 PNEUMATIC



TR450 PNEUMATIC







TR601

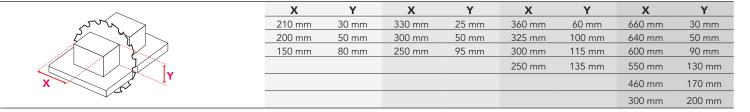
ZM364

12

9.2



Motor revs	RPM	3000	3000	3000	2636	
Blade diameter	mm	350	450	500	600	
Motor arbor	mm	30	30	30	30	
Maximum operating pressure	bar	8	8	8	70	
Material loading				from front and side from front and side		
Net weight	Kg	160	340	415	780	







THE VALUE OF A FAMILY BUSINESS

Stromab has stood for reliability since 1965. And we believe that this word best expresses the philosophy behind our products over our more than 40 years in business. The awareness that no investment can offer greater advantages than customer satisfaction leads us to constantly devote new resources for ongoing research into technology, development and human resources. A constant growth trend is the natural result of a company policy based on the value of success in full compliance with environmental requirements. With a surface area of over 5000 m², 40 employees and a constantly updated line of products, Stromab has made a significant name for itself as one of the most dynamic companies in significant name for itself as one of the most dynamic companies in the woodworking machinery sector.



STROMAB SPA

42012 CAMPAGNOLA EMILIA (RE) Italy Via Zuccardi 28/a - Z.I. Ponte Vettigano Tel. +39 0522 1933300 - Fax +39 0522 1933361 info@stromab.com - www.stromab.com